

Citation: Silva de Lima AL, Hahn T, Evers LJW, de Vries NM, Cohen E, Afek M, et al. (2017) Feasibility of large-scale deployment of multiple wearable sensors in Parkinson's disease. PLoS ONE 12(12): e0189161. https://doi.org/10.1371/journal. pone.0189161

Editor: Oscar Arias-Carrion, Hospital General Dr. Manuel Gea Gonzalez, MEXICO

Received: August 23, 2017

Accepted: November 20, 2017

Published: December 20, 2017

Copyright: © 2017 Silva de Lima et al. This is an open access article distributed under the terms of the Creative Commons Attribution License, which permits unrestricted use, distribution, and reproduction in any medium, provided the original author and source are credited.

Data Availability Statement: The dataset used in this article is owned by the Michael J Fox Foundation. In the original study consent forms, participants consented to share the full, deidentified study dataset only with qualified researchers. All qualified researchers in possession of a research question who would like to have access to the dataset used in this article, may do so through the Michael J. Fox Foundation Website (https://www.michaeljfox.org/page.html?id=192). A section of the website is devoted to sharing datasets, and the data used to support the **RESEARCH ARTICLE**

Feasibility of large-scale deployment of multiple wearable sensors in Parkinson's disease

Ana Lígia Silva de Lima^{1,2}*, Tim Hahn¹, Luc J. W. Evers¹, Nienke M. de Vries¹, Eli Cohen³, Michal Afek³, Lauren Bataille⁴, Margaret Daeschler⁴, Kasper Claes⁵, Babak Boroojerdi⁵, Dolors Terricabras⁵, Max A. Little^{6,7}, Heribert Baldus⁸, Bastiaan R. Bloem¹, Marjan J. Faber^{1,9}

 Department of Neurology, Donders Institute for Brain, Cognition and Behaviour, Radboud University Medical Center, Nijmegen, The Netherlands, 2 CAPES Foundation, Ministry of Education of Brazil, Brasília/ DF, Brazil, 3 Intel, Advanced Analytics, Tel Aviv, Israel, 4 The Michael J Fox Foundation for Parkinson's Research, New York, United States of America, 5 UCB Biopharma, Brussels, Belgium, 6 Aston University, Birmingham, United Kingdom, 7 Media Lab, Massachusetts Institute of Technology, Cambridge, United States of America, 8 Philips Research, Department Personal Health, Eindhoven, the Netherlands,
9 Radboud University Medical Center, Radboud Institute for Health Sciences, Scientific Center for Quality of Healthcare, Nijmegen, the Netherlands

* ana.silvadelima@radboudumc.nl

Abstract

Wearable devices can capture objective day-to-day data about Parkinson's Disease (PD). This study aims to assess the feasibility of implementing wearable technology to collect data from multiple sensors during the daily lives of PD patients. The Parkinson@home study is an observational, two-cohort (North America, NAM; The Netherlands, NL) study. To recruit participants, different strategies were used between sites. Main enrolment criteria were self-reported diagnosis of PD, possession of a smartphone and age 218 years. Participants used the Fox Wearable Companion app on a smartwatch and smartphone for a minimum of 6 weeks (NAM) or 13 weeks (NL). Sensor-derived measures estimated information about movement. Additionally, medication intake and symptoms were collected via self-reports in the app. A total of 953 participants were included (NL: 304, NAM: 649). Enrolment rate was 88% in the NL (n = 304) and 51% (n = 649) in NAM. Overall, 84% (n = 805) of participants contributed sensor data. Participants were compliant for 68% (16.3 hours/participant/day) of the study period in NL and for 62% (14.8 hours/participant/day) in NAM. Daily accelerometer data collection decreased 23% in the NL after 13 weeks, and 27% in NAM after 6 weeks. Data contribution was not affected by demographics, clinical characteristics or attitude towards technology, but was by the platform usability score in the NL (χ^2 (2) = 32.014, p<0.001), and self-reported depression in NAM ($\chi^2(2) = 6.397$, p = .04). The Parkinson@home study shows that it is feasible to collect objective data using multiple wearable sensors in PD during daily life in a large cohort.



conclusions of this article will be available there. Interested and qualified researchers will be required to register/apply and sign an Data Use Agreement that includes publication and IP policies. After registration, all enquiries for data access will be judged by the Michael J Fox Foundation data sharing committee.

Funding: This work was gratefully supported by the Michael J Fox Foundation (https://www. michaelifox.org/), Intel Corporation (Tel Aviv, Israel -https://www.intel.com) [grant number 10231.01], the Stichting Parkinson Fonds (https:// www.parkinsonfonds.nl/), The Netherlands Organisation for Health Research and Development (https://www.zonmw.nl/en/), Philips Research (https://www.philips.com/aw/research/home.html), UCB pharma (http://www.ucb.com/), and the Movement Disorders Society (https://www. movementdisorders.org/MDS.htm). The author Ana Lígia Silva de Lima is supported by Coordenação de Aperfeicoamento de Pessoal de Nível Superior—CAPES (http://www.capes.gov.br/) [grant number 0428-140]. The Michael J Fox Foundation was involved in the data collection, interpretation of the data in the NAM cohort and manuscript revision. The funder Intel Corporation provided support in the form of salaries for authors EC and MA. participated in study design, data collection and writing the report. The founders Philips Research and UCB pharma provided support in the form of salaries for authors [Philips Research: HB; UCB pharma: KC, BB and DT] and participated in writing the report, but did not have any additional role in the study design, data collection and analysis or decision to publish. The specific roles of these authors are articulated in the "Author contributions" section. All other sponsors did not have any role in study design; in the collection, analysis and interpretation of the data; in the writing of the report; and in the decision to submit the paper for publication.

Competing interests: Ana Lígia Silva de Lima is supported by Coordenação de Aperfeiçoamento de Pessoal de Nível Superior—CAPES [grant number 0428-140]. Tim Hahn is supported by a research grant provided by the Stichting Parkinson Fonds. Luc JW Evers is supported by a research grant provided by UCB and Philips Research. Nienke M de Vries is supported by a research grant from The Netherlands Organisation for Health Research and Development. Eli Cohen and Michal Afek are employed by Intel. This affiliation does not alter our adherence to PLOS ONE policies on sharing data and materials. Lauren Bataille and Margaret Daeschler are supported by the Michael J. Fox Foundation. Babak Boroojerdi, Kasper Claes and

Introduction

Parkinson's Disease (PD) is a common neurodegenerative disease in which patients experience both motor and non-motor symptoms[1]. Treatment is primarily based on the management of symptoms by increasing dopamine levels through pharmacological therapy or surgery[2, 3]. Additionally, non-pharmacological therapies, such as physiotherapy, occupational therapy or speech therapy, are available to support patients[4].

Although good results in the management of motor symptoms have been achieved, particularly in the early stages of the disease[5, 6], two major problems hamper long-term treatment. First, current pharmacological therapy is successful for a limited period. In the long term, most patients develop unmanageable motor complications that can lead to worsening of quality of life[7]. Second, evaluation of day-to-day variations in PD symptoms is difficult when relying solely upon periodic consultations by clinicians[8]. Therefore, more detailed, objective and reliable measures during daily living could potentially improve the management of PD.

Wearable sensors have been used to assess PD-related symptoms continuously and longitudinally during daily living[9–12]. Wearables may provide greater insight into a patient's disease status, allowing patients to self-manage their symptoms and monitor medication responses[13–18]. Furthermore, wearable sensor data may improve our scientific understanding of disease progression by showing changes in motor and non-motor symptoms over time, furthering the development of digital biomarkers for disease progression[19].

While the potential value of wearable sensors for disease management and research are increasingly becoming clear, various critical aspects of feasibility remain to be determined. Only a few studies have rigorously investigated the feasibility and acceptability of using a wearable platform comprising a smartphone in combination to a smartwatch. Moreover, these prior findings remained limited by the small sample sizes (biggest sample thus far: 40 PD patients) [9, 13, 17, 18]. Therefore, we aimed to investigate the feasibility of using a wearable platform in a much larger sample of PD patients, with a focus on recruitment success, attrition rates, user compliance and system usability.

Methods

Between August/2015 and November/2016, a total of 953 PD patients from two cohorts (n = 304 in The Netherlands (NL) and n = 649 PD in North America (Unites States and Canada—NAM) participated in the Parkinson@Home feasibility study. To investigate the feasibility of the technology in different contexts, both cohorts used the same wearable platform, but had distinct strategies for recruitment, retention and study period. These topics are described separately (overview in Table 1).

Study design and population

The NL cohort. The population and study design applied in the NL are described in detail elsewhere.[20] In short, participants were recruited from support groups, internet communities and through physiotherapists specialized in treating PD patients. Enrolment criteria were: (1) \geq 30 years of age, (2) possession of a smartphone using an Android OS version \geq 4.2 and (3) self-reported diagnosis of PD. No exclusion criteria were applied beyond enrolment criteria.

All enrolled participants received a single medical examination, based on the "Parkinson's Progression Markers Initiative" (PPMI)[21]. This included the full MDS-UPDRS[22], the Montreal Cognitive Assessment (MoCA)[23], and the Modified Schwab and England Activities of Daily Living Scale.[24] The medical examination was performed by specially trained physiotherapists who are members of ParkinsonNet[25], a Dutch network of health



Dolors Terricabras are employed by UCB. This affiliation does not alter our adherence to PLOS ONE policies on sharing data and materials. Max A Little received research funding support from the Michael J Fox Foundation and UCB. Heribert Baldus is employed by Philips Research. This affiliation does not alter our adherence to PLOS ONE policies on sharing data and materials. Bastiaan R Bloem has served as an editorial board member of Movement Disorders, currently serves as an editorial board member of Physiotherapy Canada, is Associate Editor for the Journal of Parkinson's disease, received honoraria from serving on the scientific advisory board for Danone and Zambon, has received fees for speaking at conferences from AbbVie and Teva, and received research support from the Netherlands Organization for Scientific Research, the Michael J Fox Foundation, the Prinses Beatrix Foundation, the Stichting Parkinson Fonds, the National Parkinson Foundation and the Parkinson Vereniging. Marjan J Faber received grant support from the Michael J Fox Foundation, the Stichting Parkinson Fonds, Philips Research, The Netherlands Organisation for Health Research and Development and Health Holland.

professionals specialised in PD management. At the end of the 13-weeks study period, all enrolled participants evaluated the usability of the system through the System Usability Scale (SUS)[26, 27], and were enquired about ability to use a smartphone (see APPENDIX). Finally, participants had the option to continue using the platform or return the Pebble smartwatch.

The NAM cohort. Study recruitment for the NAM cohort was entirely virtual through direct emails to subjects participating in the "Fox Insight online study", Facebook advertisements to targeted populations, and advertisements on Fox Trial Finder, a clinical trial matching tool for people with PD.[28] Additional to the NL, the following enrolment criteria were applied: (1) \geq 18 years of age and (2) participation in the Fox Insight Online Study[29] (Table 1).

In order to enrol, interested participants had to first register in the Fox Insight study (if they had not done so already). Through Fox Insight, each participant completed online surveys about demographics, medical history, cognition, physical activity, symptoms and PD related medications and surgeries. Once enrolled in the Fox Insight, participants were eligible to register for the NAM cohort of the Parkinson@Home study on a separate webpage. These users completed an online enrolment form which was reviewed by the study team to determine eligibility. All study registrants received an email confirming their eligibility or non-eligibility. After finishing the 6-weeks study period, participants had the option to continue using the platform.

Wearable platform

The Intel[®] Pharma Analytics Platform used has been described in detail elsewhere.[20, 30] Briefly, it consists of the Fox Wearable Companion app, used on both a smartwatch and

		The Netherlands	North America
Recruitment strategies	Through Internet communities	✓	✓
	Through support groups	✓	-
	Through physiotherapists	✓	-
Enrolment criteria	\leq 30 years old	✓	-
	Dutch resident	✓	-
	Smartphone using Android OS version 4.2 or higher	✓	✓
	Self-reported PD	✓	✓
	\leq 18 years old	-	✓
	Registered for Fox Insight study	-	✓
	English-speaking Canadian or United States resident	-	✓
Exclusion criteria	None	✓	✓
Consent process	Informative email	✓	✓
	Online digital consent form	✓	✓
Study kit	Pebble smartwatch	✓ <i>✓</i>	✓
	Installation guide	✓	✓
	User manuals	✓	✓
Clinical evaluations	Assessment by physical therapist	✓	-
	Fox Insight online self-assessment surveys	-	✓
Study duration	Minimum of 6 weeks	-	✓
	Minimum of 13 weeks	✓ <i>✓</i>	-
Instruction for device usage	Minimum of 5 hours a day	-	✓
-	24 hours, 7 days a week	✓ <i>✓</i>	-
Support model	Call-center during working hours	✓	✓
	Technical support calls for non-data contributors	✓	-
	Support emails for non-contributors	-	✓
Usability questionnaire	-	✓	-

Table 1. Study design and procedure overview at the two cohorts.

https://doi.org/10.1371/journal.pone.0189161.t001



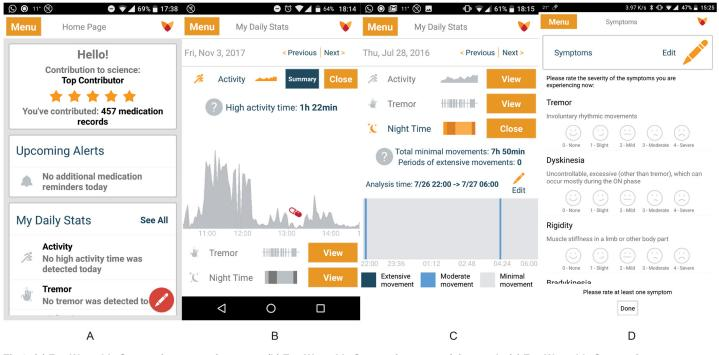


Fig 1. (a) Fox Wearable Companion app main screen; (b) Fox Wearable Companion app activity graph; (c) Fox Wearable Companion app movement during sleep graph; (d) Fox Wearable Companion app symptom self-reports. "Reprinted from [Intel and Michael J Fox Foundation] under a CC BY license, with permission from [INTEL[®]], original copyright [2017].

https://doi.org/10.1371/journal.pone.0189161.g001

smartphone, and a cloud environment. In this study, a Pebble smartwatch, was used together with the patients' Android phones. 50 Hz accelerometer data were collected continuously from the smartwatch and streamed to the smartphone.

Sensor analysis algorithms are applied to the aggregated (30 second interval) smartwatch accelerometer data in the app to estimate outcomes (i.e. levels of activity, tremor and movement during sleep). These estimated quantities are transmitted, via Wi-Fi or mobile data, to a cloud environment. They are also presented to the user by graphs and summary reports within the app. Additionally, users are able to set medication reminders, report actual medication intake and rate their symptoms (e.g. tremor, dyskinesia, rigidity, bradykinesia) within the mobile app (Fig 1). Both estimated outcomes and patients reported outcomes (PROs) are stored in the cloud environment.

Study procedures at both cohorts

Participants from both cohorts provided electronic consent and received a research kit containing a Pebble smartwatch, an installation guide and user manuals. Next, participants installed the Fox Wearable Companion App on their devices and were asked to wear the smartwatch and keep their smartphone with them as much as possible on either a 24/7 basis for 13-weeks study period (NL) or for a minimum of 5 hours a day, 7 days a week, for a 6-weeks study period (NAM). Additionally, participants reported their medication intake (i.e medication name and doses) and PD symptom severity using the app. A helpline was available during the study period for technical support. Support calls or emails were sent to participants from whom data were not collected for more than seven consecutive days.

Outcome definitions and statistical analysis

Feasibility assessment included recruitment, attrition, compliance and system usability. Recruitment success was analysed by (1) the total number of enrolled participants and (2) the number of eligible registrants that did not complete the informed consent. Compliance, similar to previous studies[31, 32], was calculated as the median percentage of the study period where accelerometer data were collected. Attrition rate, based upon Eysenbach et al. [33], were measured by (1) decrease in the daily percentage of collected accelerometer data during each study period and (2) decrease in the number of participants contributing accelerometer data. Finally, system usability was measured by the median total score on the System Usability Scale.

We investigated the relationship between self-reported demographics, clinical data, ability to use a smartphone (S1 File), System Usability score and the percentage of accelerometer data collected to identify factors that influence compliance levels. Participant demographic and clinical characteristics were grouped into categories either following previously described literature (presence of depression[34]; presence of cognitive impairment[23]) or by convenience (age; educational level: a measure of the last completed level of education where low education was equal to high school or lower levels, middle education was equal to bachelor, and high education was equal to master or higher levels; Hoehn & Yahr stage and Modified Schwab and England scale). Because compliance was not normally distributed, the median and quartiles were used to divide participants into three compliance groups (low, middle and high). The first quartile was the cut-off for the low compliant group and third quartile for the high compliant group. Depending on the distribution of other variables in the analysis, either Chi-square, Fisher's Exact Test or Kruskal-Wallis were used to investigate significant differences between compliance groups considering demographics, clinical characteristics, ability to use a smartphone and System Usability score.

Ethics standards

This study was conducted in compliance with the Ethical Principles for Medical Research Involving Human Subjects, as defined in the Declaration of Helsinki. The study protocol and communication materials were approved by the local ethics committee (NL: CMO Arnhem-Nijmegen; NL53034.091.15; NAM: New England IRB: 15–046).

Results

Recruitment and sample characteristics

In the NL cohort, 347 eligible PD patients were invited to participate. Among those invited, 43 refused to participate. The main refusal reasons were "Study protocol seems too burdensome" (44%, n = 19), followed by "Personal circumstances" (33%, n = 14). A total of 304 patients (enrolment rate = 88%) were enrolled.

In the NAM cohort, from the 866 participants of the Fox Insight study who received a direct invitation to participate, 306 were enrolled (6% were ineligible). 344 additional participants were included from the remaining recruitment channels, with varied ineligibility rates. A total of 649 registrants (enrolment rate = 51%) were enrolled.

In both cohorts, 953 participants were enrolled. From them, 805 were data contributors (participants that contributed at least one accelerometer data point during study period). Analysis of the demographic characteristics of both cohorts showed that, in comparison to NA, the NL cohort presented more men ($\chi 2$ (1) = 9.5146, p<0.01); older ($\chi 2$ (2) = 16.435, p = 0.001) and higher educated ($\chi 2$ (2) = 25.270, p<0.001) PD included participants. The characteristics of all participants are presented in Table 2.

Table 2. Demographic and disease related characteristics of participants.

		The Netherlands		erlands	North America			Total		
		Data contributors (n = 291)*	Non- compliant (n = 13)*	p- value	Data contributors (n = 514)*	Non- compliant (n = 135)*	p- value	Data contributors (n = 805)*	Non- compliant (n = 148)*	
Sex	Men	168 (65%)	-	NA	260 (53%)	25 (51%)	.763	454 (58%)	25 (51%)	
Age	≤50	29 (10%)	1 (8%)	.523	101 (21%)	11 (22%)	.676	130 (17%)	12 (19%)	
	51–69	207 (72%)	8 (61%)		310 (63%)	28 (57%)		517 (66%)	36 (58%)	
	≥70	53 (18%)	4 (31%)		81 (16%)	10 (20%)		134 (17%)	14 (23%)	
Education Level	Low	51 (20%)	NA	NA	168 (35%)	21 (44%)	.477	219 (30%)	21 (44%)	
	Middle	103 (40%)	NA	NA	187 (39%)	16 (33%)		290 (39%)	16 (33%)	
	High	101 (40%)	NA	NA	126 (26%)	11 (22%)		227 (31%)	11 (22%)	
Disease severity	0/1	73 (30%)	1 (100%)	NA	235 (49%)	21 (47%)	.580	308 (43%)	22 (48%)	
	2	127 (53%)	0		134 (28%)	10 (22%)		261 (36%)	10 (22%)	
	3	34 (14%)	0		98 (20%)	13 (29%)		132 (18%)	13 (29%)	
	4/5	6 (2%)	0		13 (3%)	1 (2%)		19 (3%)	1 (2%)	
Depression ¹	No	238 (97%)	-	NA	346 (70%)	26 (53%)	.013	584 (79%)	26 (53%)	
Cognitive impairment ²	No (>26)	124 (53%)	1 (100%)	NA	NA	NA	NA	124 (53%)	1 (100%)	
Independency level ³	≤70	36 (15%)	0	NA	NA	NA	NA	36 (15%)	0	
	71–80	51 (22%)	0		NA	NA		51 (22%)	0	
	81–90	109 (46%)	1 (100%)		NA	NA		109 (46%)	1 (100%)	
	<u>≥</u> 91	41 (17%)	0		NA	NA		41 (17%)	0	
How easy is for you to	Very easy	59(22%)	0	.211	NA	NA	NA	59(22%)	0	
use a smartphone?	Easy	117(44%)	3(50%)		NA	NA		117(44%)	3(50%)	
	Neither easy nor difficult	64(22%)	1 (17%)		NA	NA		64(22%)	1 (17%)	
	Difficult	20(7%)	2 (33%)		NA	NA		20(7%)	2 (33%)	
	Very difficult	6(2%)			NA	NA		6(2%)		
MDS-UPDRS (Median)		52.5 (QR 35– 69)	22	-	NA	NA		52.5 (QR 35– 69)	22	

*Number of missing values differed across variables; only valid percentages are reported.

SES: Socioeconomic status; Disease severity: assessed with Hoehn and Yarh stages at the NL cohort and estimated from self-reported at NAM cohort; MDS-UPDRS: Movement Disorders Society—Unified Parkinson's Disease Rating Scale.

¹-Depression was assessed with the Geriatric Depression Scale at NL and self-reported on NAM site;

²-Cognitive impairment was assessed using the Montreal Cognitive Assessment,

³-Independency level was measured by Modified Schwab and England Activities of Daily Living Scale.

NA = not assessed. QR: 1st and 3rd quartiles.

https://doi.org/10.1371/journal.pone.0189161.t002

Technical support to participants

In both cohorts, the helpdesk consisted of two research assistants, available for 20 hours (NL) and 40 hours (NAM) per week. The actual workload was dependent on: (1) the number of participants simultaneously enrolled in the trial; and (2) the occurrence of bugs in the app or server downtime. The most frequent and time-consuming problems were: (1) Bluetooth disconnection between the smartwatch and the smartphone and (2) questions regarding the medication report, especially in the first weeks of participation.

Compliance

Among both cohorts, 85% (n = 805 of 953 enrolled) of participants were data contributors. In the NL, 291 data-contributors collected data for a median of 1,478 hours each in the 13-weeks,



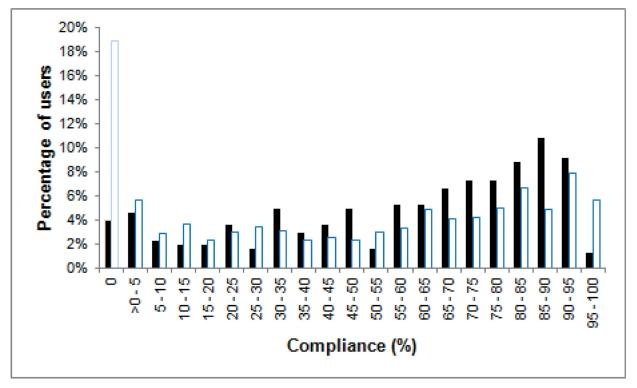


Fig 2. Distribution of compliance among all enrolled participants in the NL (n = 304-black) and NAM (n = 649-white) study cohorts.

https://doi.org/10.1371/journal.pone.0189161.g002

with quartile ranges (1st and 3rd QR) of 888 to 1,827 hours. In NAM, 514 data contributors collected a median of 621 hours (1st QR: 286 and 3rd QR: 828 hours) each during the 6-weeks. Compliance rates for each cohort were 68% (1st and 3rd QR: 41%-83%) equal to 16.3 hours/ participant/day in the NL and 62% (1st and 3rd QR: 28%-82%) equal to 14.8 hours/participant/ day in NAM (Fig 2).

Attrition

In the NL, 13 participants (4% of all NL enrolled participants) did not contribute any data during the study period and were thus non-compliant. In NAM, this number was 135 (21% of all NAM enrolled participants). Additionally, 82 (27% of all enrolled) data-contributors in the NL became non-compliant during the study period. The primary known reasons (n = 47) were "Personal circumstances" (38%, n = 18) and "System too complex/System related issues" (34%, n = 16). For the NAM cohort, although reasons were unknown, this number was 89 (17% of all enrolled).

The attrition in the median percentage of sensor data collected daily varied between cohorts. In the NL, the attrition rate was 23% after 13-weeks' study period. In the NAM, attrition was 27% after 6-weeks' study period (Fig 3).

Attrition in participation was tracked during and beyond the compulsory study period for each cohort. he number of participants decreased rapidly after the end of the study period in the NL cohort. A more gradual attrition in participation occurred in the NAM cohort (Fig 4).

Ninety-six percent (n = 280) of data-contributors in the NL reported their medication through the app, while 78% (n = 404) did so in NAM. On average, data-contributors who used medication reports reported 351 ± 217 medication intakes during the 13-week study period in



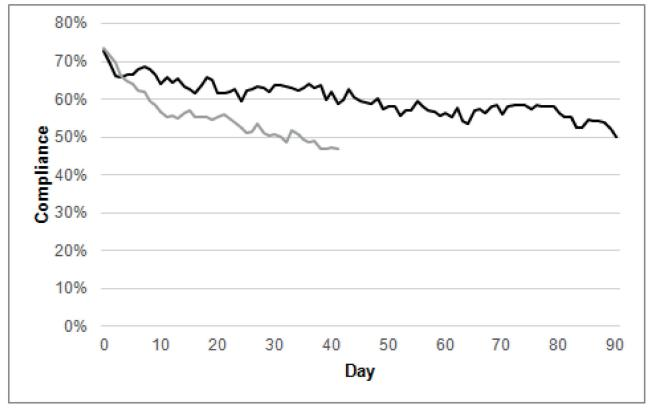


Fig 3. Attrition in compliance per day for NL (n = 291, black) and NAM participants (n = 514, gray) during the follow up period.

https://doi.org/10.1371/journal.pone.0189161.g003

the NL and 127 ± 113 over 6-week study period in NAM. Both cohorts showed a low and nonexponential attrition in medication report, similar to the attrition showed in compliance with the accelerometer data (data not shown).

System usability

In the NL cohort, 256 participants completed the System Usability Scale (response rate = 71.4%). The median score was 62.5 (1^{st} and 3^{rd} QT 47.5–72.5), which classifies the wearable platform in a category between "Ok" and "Good" (Fig 5).

Factors related to compliance

After grouping all NL data-contributors into compliance groups, analysis reveals no significant differences in the distribution of demographics, clinical characteristics and ability to use a smartphone between these groups. However, Kruskal-Wallis analysis demonstrates that the System Usability score reported is significantly different between the groups (χ^2 (2) = 32.014, p<0.001). The mean rank score is 84.8 for the low compliant group, 130.8 for the middle compliant group and 160.0 for the high compliant group, which indicates that participants in the high compliant group provided a higher usability score to the system.

For the NAM cohort, analysis shows that demographics and clinical characteristics between the three compliance groups was comparable, except for a trend regarding self-reported depression ($\chi^2(2) = 6.397$, p = .04). This result indicates that a slightly higher number of self-reported depressed patients are in the low compliant group (Table 3).

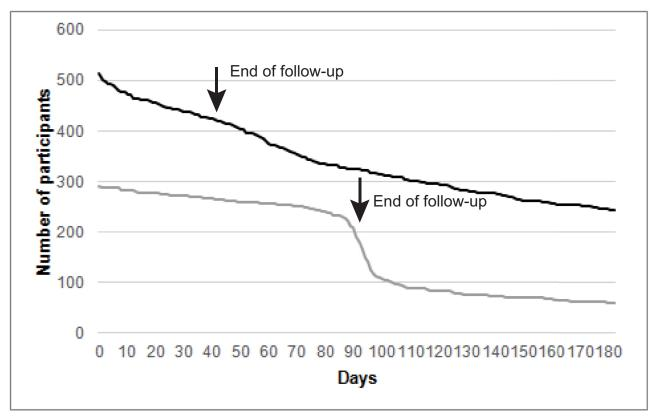
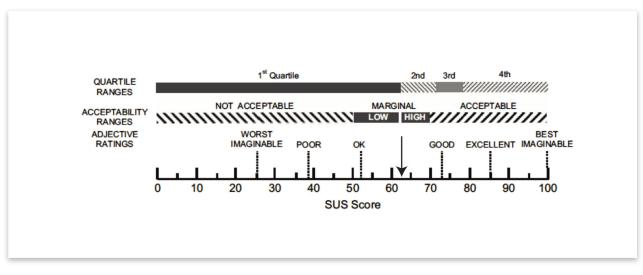


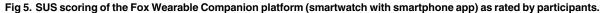
Fig 4. Number of participants actively collecting sensor data at the NL (gray) and NAM (black) cohorts during and after the followup period (total initial n = 805).

https://doi.org/10.1371/journal.pone.0189161.g004

Discussion

This study assessed the feasibility of using a wearable platform for long-term data collection in a large sample of PD patients. We focused on: recruitment success, attrition rates, compliance





https://doi.org/10.1371/journal.pone.0189161.g005



		The Netherlands				North America			
		Low compliance <i>(n = 73)</i> *	Middle compliance <i>(n = 146)</i> *	High compliance (n = 72)*	p- value	Low compliance <i>(n = 128)</i> *	Middle compliance <i>(n = 256)</i> *	High compliance <i>(n = 129)</i> *	p- value
Sex	Men	39 (71%)	84 (64%)	44 (65%)	.63 ⁴	64 (56%)	133 (54%)	62 (49%)	.50 ⁴
Age	≤50	7 (10%)	15 (10%)	7 (10%)	.95 ⁴	30 (26%)	49 (20%)	22 (17%)	.41 ⁴
	51–69	51 (70%)	103 (71%)	53 (75%)		67 (57%)	161 (65%)	81 (64%)	
	≥70	15 (20%)	27 (19%)	11 (16%)		20 (17%)	36 (15%)	24 (19%)	
Education Level	Low	11 (20%)	23 (17%)	17 (25%)	.68 ⁴	46 (41%)	84 (35%)	38 (31%)	.14 ⁴
	Middle	21 (38%)	45 (84%)	24 (35%)		43 (38%)	86 (35%)	57 (46%)	
	High	23 (42%)	51 (39%)	27 (40%)		24 (21%)	73 (30%)	29 (23%)	
Disease severity	0+1	15 (42%)	37 (28%)	21 (30%)	.55 ⁵	50 (44%)	121 (50%)	64 (52%)	.45
	2	15 (42%)	72 (54%)	40 (57%)		30 (26%)	66 (27%)	38 (31%)	
	3	6 (16%)	20 (15%)	8 (11%)		30 (26%)	48 (19%)	19 (15%)	
	4+5	0 (0%)	5 (4%)	1 (1%)		4 (4%)	7 (3%)	2 (2%)	
Depression ¹	No (<6)	36(100%)	135 (98%)	67 (94%)	.28 ⁵	74 (63.2%)	172 (70%)	99 (78%)	.04 ⁴
Cognitive impairment ²	No (>26)	16 (47%)	74 (56%)	34 (50%)	.58 ⁴	-	-	-	-
Level of	≤70	5 (14%)	21 (16%)	10 (15%)	.16 ⁴	-	-	-	-
independency ³	71–80	13 (36%)	30 (23%)	8 (12%)		-	-	-	
	81–90	13 (36%)	61 (46%)	35 (52%)		-	-	-	
	≥91	5 (14%)	21 (16%)	15 (22%)		-	-	-	
How easy is for you to use a smartphone?	Very easy	12 (19%)	33 (24%)	14 (21%)	.06 ⁵	-	-	-	-
	Easy	27 (44%)	60 (44%)	30 (44%)		-	-	-	
	Neither easy nor difficult	14 (23%)	27 (20%)	23 (34%)		-	-	-	
	Difficult	5 (8%)	14 (10%)	1 (2%)			-	-	
	Very difficult	4 (6%)	2 (2%)	(0%)		-	-	-	-
MDS-UPDRS ⁶ (median)		49	55	48	.55	-	-	-	-
SUS ⁶ (median)		50	65	70	<0.001	-	-	-	-

Table 3. Distribution of data-contributors' characteristics and influence on compliance for the NL and NAM cohorts.

*Missing values varied across variables.

Red is significant at .05; green is significant at .001.

SES: Socioeconomic status; Disease severity: assessed with Hoehn and Yarh stages at the NL cohort and estimated from self-reported at NAM cohort; GDS: Geriatric Depression Scale; MoCA: Montreal Cognitive Assessment, MDS-UPDRS: Movement Disorders Society—Unified Parkinson's Disease Rating Scale, SUS: System Usability Scale.

¹-Depression was assessed with the Geriatric Depression Scale at NL and self-reported on NAM;

²-Cognitive impairment was assessed using the Montreal Cognitive Assessment;

³-Independency level was measured by Modified Schwab and England Activities of Daily Living Scale;

⁴-Pearson Chi-Square;

⁵ –Fisher's Exact Test;

⁶-Kruskal-Wallis

https://doi.org/10.1371/journal.pone.0189161.t003

and system usability. Enrolment rate was 88% (n = 304) in the NL and 51% (n = 649) in NAM. Nearly 85% of all enrolled participants contributed sensor data during the study period. Median compliance rate was 68% (16.3 hours/participant/day) in the NL, and 62% (14.8 hours/participant/day) in NAM. The rate of accelerometer data collected each day declined 23% in the NL after 13-weeks of study period, and 27% in NAM after 6-weeks of study period. The distribution of demographics, clinical characteristics and ability to use a smartphone did not differ across compliance groups in the NL, but System Usability score did differ. For the NAM, the distribution of demographics and clinical characteristics between the compliance groups was comparable, except for self-reported depression status.

The high compliance in this study shows that it is feasible for people with PD to use this wearable platform in a real-world environment for many months. Although the feasibility of using consumer wearable sensors to monitor PD symptoms has been previous reported[9, 13, 17, 18, 31, 35], this is the first rigorous observational study to investigate the feasibility of a wearable platform comprising a smartwatch combined with a smartphone in such a large patient group (the largest prior study included only 40 patients). Additionally, the small differences in study protocols across cohorts allowed us to observe the impact of varying usage instructions on compliance. Comparing the feasibility results obtained in this study to other studies, where either mobile apps were used in large cohorts[36] or e-health technologies were use[37, 38] d, we achieved a high compliance together with small and non-exponentially decreasing attrition rate, even though exponential decrease in compliance is the norm in these sort of studies[33].

This unusually high compliance rate may be attributed to the "*passive*" data collection. In this case, little or no interaction with the technology is required in order to collect sensor data. Participants using the Parkinson@Home wearable platform, other than reporting their medication intake when reminded by the alarm (which was widely perceived as a service, instead of a burden), did not need to interact actively with the smartphone or smartwatch. In another similar smartphone-based study where "*active*", "*task-based*" monitoring was used (that is, where participants needed to perform certain specific tasks, at regular intervals prompted by the platform)[36], a more typical high and exponential attrition rate was observed. While it is difficult to draw firm conclusions from this comparison (because the two platforms are somewhat different), we suspect that periodic and long interaction by users may increase attrition, leading to attrition rates seen in paper-based diaries[39]. The low and non-exponential attrition seen in the medication reports, a quick and less burdensome task, strengthened this conclusion. Thus, passive monitoring, where little to no interaction with the technology is required, may lead to better overall compliance rates.

Despite the potential influence of age, gender and PD-related impairment (i.e. physical or cognitive) on compliance, our results showed that overall disease severity, MDS-UPDRS scores, independency level or cognitive impairment, did not influence compliance, which suggests that this platform could be used by most PD patients. The unique design of the Parkinson@home study can partially explain this result. The presence of a personalized support centre, which was previously described as an effective strategy to improve retention of participants[33], may have increased patients' confidence in using the system and have compensated for any disease-related difficulties.

Moreover, the "pro-active" support model, with scheduled calls to participants who showed signs of low compliance, may have boosted compliance by providing a quick resolution of technical interruptions, and addressed any apathy towards participation caused by technology difficulties. This support is even more important because compliance is compromised in participants that reported low System Usability scores. Therefore, in order to achieve high compliance while using smartphone/smartwatch wearable platforms to measure PD related symptoms at home, it is beneficial to: (1) improve the platform's usability, (2) reduce the number of technical issues, and (3) run a personalized support centre that can provide guidance to deal with possible technology related issues that participants may encounter.

Limitations

The Parkinson@Home study did have a few limitations. First, this is one of the first large-scale cohort studies using consumer wearable sensors in PD, with a long study period duration (i.e.

up to 13 weeks). However, the study sample consisted only of PD patients that possessed a smartphone, thus introducing a possible selection bias, e.g. towards more highly educated subjects. Although smartphone penetration in the NL and NAM is high[40, 41], participants may not reflect the majority of PD patients living in the Netherlands, North America, or elsewhere in the world. Furthermore, when compared to the general PD population[42], participants were mainly young with a mild disease impairment and with some degree of cognitive impaired. Even though these variables showed no obvious influence on compliance, a more impaired population may need more personal support in order to further confirm the lack of influence across the full range of disease severity in the compliance with wearable sensors among PD patients. Second, the present results only apply to the use of two specific consumer grade devices (i.e. smartphone and smartwatch). Although consumer grade devices bring potential advantage over the use of dedicated medical devices, it is unknown whether our promising feasibility results would generalize to dedicated medical devices which are often more expensive and less user-friendly.

Conclusion

In conclusion, the Parkinson@home trial showed that it is feasible to deploy a technology platform consisting of consumer-grade wearable and mobile devices for long-term data collection in a large and geographically diverse PD population. Importantly, compliance was comparable for patients with a range of backgrounds, including men and women, different ages, and some variations in disease severity. These findings suggest that wearables may offer a promising approach to overcome the limitations in monitoring disease status and progression of mildly impaired PD patients in a real-life environment. The platform here used is a promising and practical approach to capturing large amounts of sensor data from many participants by passive means, without much need for interaction with the technology. In the future, these properties may position sensor technologies as effective tools for monitoring PD and the "lived experience" of PD patients.

Supporting information

S1 File. Scale created by the researchers to measure ability to use a smartphone. (TIF)

Acknowledgments

We thank the many people with Parkinson's disease who participated in these studies and the Stichting Parkinson Nederland. Without them this work would not have been possible.

Author Contributions

- **Conceptualization:** Ana Lígia Silva de Lima, Tim Hahn, Luc J. W. Evers, Eli Cohen, Michal Afek, Lauren Bataille, Margaret Daeschler, Max A. Little, Bastiaan R. Bloem, Marjan J. Faber.
- **Data curation:** Ana Lígia Silva de Lima, Tim Hahn, Luc J. W. Evers, Nienke M. de Vries, Eli Cohen, Michal Afek, Lauren Bataille, Margaret Daeschler.
- Formal analysis: Ana Lígia Silva de Lima, Tim Hahn, Luc J. W. Evers, Lauren Bataille, Margaret Daeschler, Marjan J. Faber.

Funding acquisition: Bastiaan R. Bloem, Marjan J. Faber.

Investigation: Ana Lígia Silva de Lima, Tim Hahn, Luc J. W. Evers, Nienke M. de Vries, Lauren Bataille, Margaret Daeschler, Bastiaan R. Bloem, Marjan J. Faber.

Methodology: Bastiaan R. Bloem, Marjan J. Faber.

Project administration: Bastiaan R. Bloem, Marjan J. Faber.

Resources: Lauren Bataille, Margaret Daeschler.

Software: Eli Cohen, Michal Afek.

Supervision: Bastiaan R. Bloem, Marjan J. Faber.

Visualization: Ana Lígia Silva de Lima, Tim Hahn.

- Writing original draft: Ana Lígia Silva de Lima, Tim Hahn, Luc J. W. Evers.
- Writing review & editing: Ana Lígia Silva de Lima, Tim Hahn, Luc J. W. Evers, Nienke M. de Vries, Eli Cohen, Michal Afek, Lauren Bataille, Margaret Daeschler, Kasper Claes, Babak Boroojerdi, Dolors Terricabras, Max A. Little, Heribert Baldus, Bastiaan R. Bloem, Marjan J. Faber.

References

- Gelb DJ, Oliver E, Gilman S. Diagnostic criteria for Parkinson disease. Archives of neurology. 1999; 56 (1):33–9. PMID: 9923759
- Goetz CG, Poewe W, Rascol O, Sampaio C. Evidence-based medical review update: Pharmacological and surgical treatments of Parkinson's disease: 2001 to 2004. Movement Disorders. 2005; 20(5):523– 39. https://doi.org/10.1002/mds.20464 PMID: 15818599
- Mehanna R, Lai EC. Deep brain stimulation in Parkinson's disease. Translational neurodegeneration. 2013; 2(1):22. https://doi.org/10.1186/2047-9158-2-22 PMID: 24245947
- Cutson TM, Laub KC, Schenkman M. Pharmacological and Nonpharmacological Interventions in the Treatment of Parkinson's Disease. Physical Therapy. 1995; 75(5):363–73. PMID: 7732080
- Lewis S, Foltynie T, Blackwell A, Robbins T, Owen A, Barker R. Heterogeneity of Parkinson's disease in the early clinical stages using a data driven approach. Journal of Neurology, Neurosurgery & Psychiatry. 2005; 76(3):343–8.
- Giugni JC, Okun MS. Treatment of advanced Parkinson's disease. Current opinion in neurology. 2014; 27(4):450–60. Epub 2014/07/01. https://doi.org/10.1097/WCO.00000000000118 PMID: 24978634.
- Keus SHJ, Munneke M, Graziano M, Jaana P. European Physiotherapy Guideline for Parkinson's disease. KNGF/ParkinsonNet, the Netherlands. 2014.
- Mera TO, Heldman DA, Espay AJ, Payne M, Giuffrida JP. Feasibility of home-based automated Parkinson's disease motor assessment. Journal of neuroscience methods. 2012; 203(1):152–6. https://doi.org/10.1016/j.jneumeth.2011.09.019 PMID: 21978487
- Arora S, Venkataraman V, Zhan A, Donohue S, Biglan K, Dorsey E, et al. Detecting and monitoring the symptoms of Parkinson's disease using smartphones: a pilot study. Parkinsonism & related disorders. 2015; 21(6):650–3.
- Patel S, Chen BR, Mancinelli C, Paganoni S, Shih L, Welsh M, et al. Longitudinal monitoring of patients with Parkinson's disease via wearable sensor technology in the home setting. Conf Proc IEEE Eng Med Biol Soc. 2011; 2011:1552–5. Epub 2012/01/19. https://doi.org/10.1109/IEMBS.2011.6090452 PMID: 22254617.
- Maetzler W, Domingos J, Srulijes K, Ferreira JJ, Bloem BR. Quantitative wearable sensors for objective assessment of Parkinson's disease. Mov Disord. 2013; 28(12):1628–37. https://doi.org/10.1002/mds. 25628 PMID: 24030855.
- Hobert MA, Maetzler W, Aminian K, Chiari L. Technical and clinical view on ambulatory assessment in Parkinson's disease. Acta Neurol Scand. 2014; 130(3):139–47. https://doi.org/10.1111/ane.12248 PMID: 24689772.
- Tsanas A, Little MA, McSharry PE, Ramig L. Using the cellular mobile telephone network to remotely monitor parkinsons disease symptom severity. IEEE Transactions on Biomedical Engineering. 2012.

- Patel S, Lorincz K, Hughes R, Huggins N, Growdon J, Standaert D, et al. Monitoring motor fluctuations in patients with Parkinson's disease using wearable sensors. IEEE transactions on information technology in biomedicine: a publication of the IEEE Engineering in Medicine and Biology Society. 2009; 13 (6):864–73. Epub 2009/10/23.
- Griffiths RI, Kotschet K, Arfon S, Xu ZM, Johnson W, Drago J, et al. Automated assessment of bradykinesia and dyskinesia in Parkinson's disease. Journal of Parkinson's disease. 2012; 2(1):47–55. https://doi.org/10.3233/JPD-2012-11071 PMID: 23939408
- Tzallas AT, Tsipouras MG, Rigas G, Tsalikakis DG, Karvounis EC, Chondrogiorgi M, et al. PERFORM: A System for Monitoring, Assessment and Management of Patients with Parkinson's Disease. Sensors. 2014; 14(11):21329–57. https://doi.org/10.3390/s141121329 PMID: 25393786
- Lakshminarayana R, Wang D, Burn D, Chaudhuri KR, Cummins G, Galtrey C, et al. Smartphone-and internet-assisted self-management and adherence tools to manage Parkinson's disease (SMART-PD): study protocol for a randomised controlled trial (v7; 15 August 2014). Trials. 2014; 15(1):374.
- Sharma V, Mankodiya K, De La Torre F, Zhang A, Ryan N, Ton TG, et al., editors. SPARK: personalized parkinson disease interventions through synergy between a smartphone and a smartwatch. International Conference of Design, User Experience, and Usability; 2014: Springer.
- Espay AJ, Bonato P, Nahab FB, Maetzler W, Dean JM, Klucken J, et al. Technology in Parkinson's disease: Challenges and opportunities. Movement Disorders. 2016; 31(9):1272–82. https://doi.org/10. 1002/mds.26642 PMID: 27125836
- de Lima ALS, Hahn T, de Vries NM, Cohen E, Bataille L, Little MA, et al. Large-Scale Wearable Sensor Deployment in Parkinson's Patients: The Parkinson@ Home Study Protocol. JMIR Research Protocols. 2016; 5(3).
- Marek K, Jennings D, Lasch S, Siderowf A, Tanner C, Simuni T, et al. The parkinson progression marker initiative (PPMI). Progress in neurobiology. 2011; 95(4):629–35. https://doi.org/10.1016/j. pneurobio.2011.09.005 PMID: 21930184
- Goetz CG, Tilley BC, Shaftman SR, Stebbins GT, Fahn S, Martinez-Martin P, et al. Movement Disorder Society-sponsored revision of the Unified Parkinson's Disease Rating Scale (MDS-UPDRS): Scale presentation and clinimetric testing results. Movement disorders. 2008; 23(15):2129–70. <u>https://doi.org/10.1002/mds.22340 PMID: 19025984</u>
- Hoops S, Nazem S, Siderowf A, Duda J, Xie S, Stern M, et al. Validity of the MoCA and MMSE in the detection of MCI and dementia in Parkinson disease. Neurology. 2009; 73(21):1738–45. <u>https://doi.org/ 10.1212/WNL.0b013e3181c34b47 PMID: 19933974</u>
- Schwab R, England A. Projection Technique for Evaluating Surgery in Parkinson's Disease: Third Symposium on Parkinson's Disease. Edinburgh: Gillingham and Donaldson. 1969.
- Bloem BR, Munneke M. Revolutionising management of chronic disease: the ParkinsonNet approach. BMJ. 2014; 348:g1838. https://doi.org/10.1136/bmj.g1838 PMID: 24647365
- Bangor A, Kortum P, Miller J. Determining what individual SUS scores mean: Adding an adjective rating scale. Journal of usability studies. 2009; 4(3):114–23.
- 27. Brooke J. SUS-A quick and dirty usability scale. Usability evaluation in industry. 1996; 189(194):4–7.
- 28. Meunier CC, Chowdhury S, Sherer T, Brooks DW. Innovative Web-based Matching Service, Fox Trial Finder, as a mechanism to improve clinical trial recruitment. Movement Disorders. 2012; 27(4):e2.
- Heusinkveld L, Hacker M, Turchan M, Bollig M, Tamargo C, Fisher W, et al. Patient Perspectives on Deep Brain Stimulation Clinical Research in Early Stage Parkinson's Disease. Journal of Parkinson's disease. 2017; 7(1):89–94. https://doi.org/10.3233/JPD-161031 PMID: 27911344
- Cohen S, Bataille LR, Martig AK. Enabling breakthroughs in Parkinson's disease with wearable technologies and big data analytics. mHealth. 2016; 2:20. Epub 2017/03/16. <u>https://doi.org/10.21037/mhealth.</u> 2016.04.02 PMID: 28293596.
- Ferreira JJ, Godinho C, Santos AT, Domingos J, Abreu D, Lobo R, et al. Quantitative home-based assessment of Parkinson's symptoms: The SENSE-PARK feasibility and usability study. BMC neurology. 2015; 15(1):89.
- 32. Brannon EE, Cushing CC, Crick CJ, Mitchell TB. The promise of wearable sensors and ecological momentary assessment measures for dynamical systems modeling in adolescents: a feasibility and acceptability study. Translational behavioral medicine. 2016; 6(4):558–65. <u>https://doi.org/10.1007/ s13142-016-0442-4 PMID: 27678501</u>
- Eysenbach G. The law of attrition. Journal of medical Internet research. 2005; 7(1):e11. <u>https://doi.org/10.2196/jmir.7.1.e11 PMID: 15829473</u>
- Yesavage J, Brink T, Rose T. Geriatric depression scale (GDS). Handbook of psychiatric measures Washington DC: American Psychiatric Association. 2000:544–6.

- Zhan A, Little MA, Harris DA, Abiola SO, Dorsey E, Saria S, et al. High Frequency Remote Monitoring of Parkinson's Disease via Smartphone: Platform Overview and Medication Response Detection. arXiv preprint arXiv:160100960. 2016.
- Bot BM, Suver C, Neto EC, Kellen M, Klein A, Bare C, et al. The mPower study, Parkinson disease mobile data collected using ResearchKit. Scientific data. 2016; 3.
- Etter J-F. Comparing the efficacy of two Internet-based, computer-tailored smoking cessation programs: a randomized trial. Journal of Medical Internet Research. 2005; 7(1):e2. <u>https://doi.org/10.2196/jmir.7.1.e2</u> PMID: 15829474
- Farvolden P, Denisoff E, Selby P, Bagby RM, Rudy L. Usage and longitudinal effectiveness of a Webbased self-help cognitive behavioral therapy program for panic disorder. Journal of medical Internet research. 2005; 7(1):e7. https://doi.org/10.2196/jmir.7.1.e7 PMID: 15829479
- Hauser RA, Deckers F, Lehert P. Parkinson's disease home diary: further validation and implications for clinical trials. Movement Disorders. 2004; 19(12):1409–13. <u>https://doi.org/10.1002/mds.20248</u> PMID: 15390057
- Majority of the elderly in the Netherlands has a smartphone [Internet]. Houten, The Netherlands: Telecompaper; 2015; 19 June 2015. https://www.telecompaper.com/pressrelease/majority-of-the-elderlyin-the-netherlands-has-a-smartphone—1088067
- Sullivan W. Trends on Tuesday: 186.3 million people own smartphones in the U.S. Digital Gov [Internet]. 2015 26-05-2015 https://www.digitalgov.gov/2015/05/26/trends-on-tuesday-186-3-million-people-own-smartphones-in-the-u-s/.
- 42. De Lau L, Giesbergen P, De Rijk M, Hofman A, Koudstaal P, Breteler M. Incidence of parkinsonism and Parkinson disease in a general population The Rotterdam Study. Neurology. 2004; 63(7):1240–4. PMID: 15477545